UL68D cmos ic

HIGH ACCURACY LINEAR CONSTANT CURRENT LED DRIVER

■ DESCRIPTION

The UTC **UL68D** is a linear constant current IC with a built-in power MOSFET. The output current can be adjusted from 5mA to 100mA, and constant current accuracy up to \pm 3%. The application scheme is simple and the cost is low. This device also incorporates temperature compensation and thermal shutdown functions.

1 1 SOT-223 SOT-89

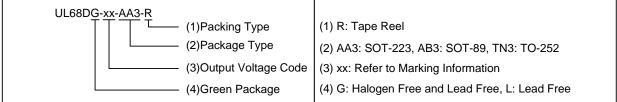
■ FEATURES

- * 5mA ~ 100mA Output Current
- * Up to ± 3% Constant Current Accuracy
- * No EMC Problem
- * Temperature Compensate
- * Thermal Shutdown

ORDERING INFORMATION

Ordering Number		Dookono	Doolsing		
Lead Free	Halogen Free	Package	Packing		
UL68DL-xx-AA3-R	UL68DG-xx-AA3-R	SOT-223	Tape Reel		
UL68DL-xx-AB3-R	UL68DG-xx-AB3-R	SOT-89	Tape Reel		
UL68DL-xx-TN3-R	UL68DG-xx-TN3-R	TO-252	Tape Reel		

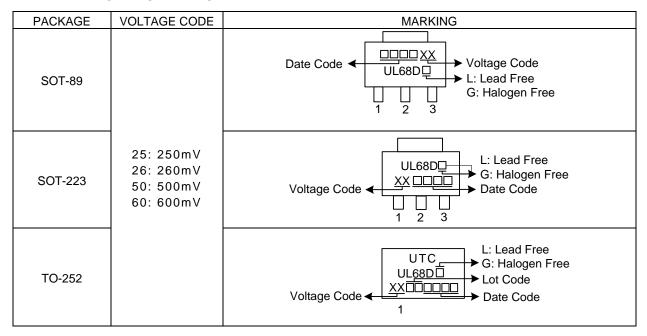
Note: xx: Output Voltage, refer to Marking Information.



<u>www.unisonic.com.tw</u> 1 of 4

UL68D cmos ic

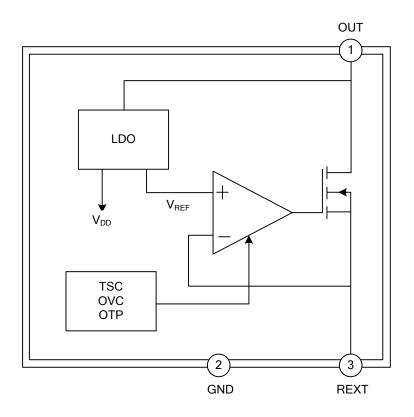
■ MARKING INFORMATION



■ PIN DESCRIPTION

PIN NO.	PIN NAME	DESCRIPTION
1	OUT	Current Output Pin.
2	GND	Ground.
3	REXT	Output Current Setting Pin.

■ BLOCK DIAGRAM



UL68D

ABSOLUTE MAXIMUM RATING

PARAMETER	SYMBOL	RATINGS	UNIT
OUT Pin Voltage	V_{OUT}	-0.5 ~ 450	V
OUT Pin Current	I _{OUT}	5 ~ 100	mA
Operating Junction Temperature	T _{OPT}	-40 ~ + 150	°C
Storage Junction Temperature	T _{STG}	-50 ~ + 150	°C

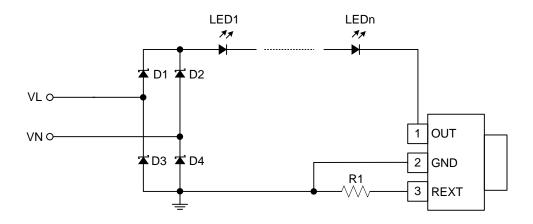
Note: Absolute maximum ratings are those values beyond which the device could be permanently damaged. Absolute maximum ratings are stress ratings only and functional device operation is not implied.

■ ELECTRICAL CHARACTERISTICS

PARAMETER	SYMBOL	TEST CONDITIONS		MIN	TYP	MAX	UNIT
OUT Pin Voltage	V _{OUT}	I _{OUT} =30mA				6.5	V
OUT Pin Withstanding Voltage		I _{OUT} =0		450			V
Output Current	I _{OUT}			5		100	mΑ
Quiescent Current	ΙQ	V _{OUT} =10V REXT No Collection			0.16	0.25	mΑ
	V _{REXT}	V _{OUT} =10V	UL68D-25	242	250	258	mV
DEVI Dia Valta da			UL68D-26	252	260	268	mV
REXT Pin Voltage			UL68D-50	485	500	515	mV
			UL68D-60	582	600	618	mV
V _{OVC}					70		V
Output Current Error		I _{OUT} =5 ~ 100mA			±3		%
Temperature Compensate Point	T _{CP}				140		Ş

UL68D

■ TYPICAL APPLICATION CIRCUIT



UTC assumes no responsibility for equipment failures that result from using products at values that exceed, even momentarily, rated values (such as maximum ratings, operating condition ranges, or other parameters) listed in products specifications of any and all UTC products described or contained herein. UTC products are not designed for use in life support appliances, devices or systems where malfunction of these products can be reasonably expected to result in personal injury. Reproduction in whole or in part is prohibited without the prior written consent of the copyright owner. UTC reserves the right to make changes to information published in this document, including without limitation specifications and product descriptions, at any time and without notice. This document supersedes and replaces all information supplied prior to the publication hereof.